### Artemia v1

Designers: Javad Alizadeh<sup>1</sup>, Mohammad Reza Aref<sup>1</sup> and
Nasour Bagheri<sup>2</sup>

<sup>1</sup>Information Systems and Security Lab. (ISSL),
Electrical Eng. Department, Sharif University of Technology, Iran,
alizadja@gmail.com, Aref@sharif.edu

<sup>2</sup>Electrical Engineering Department,
Shahid Rajaee Teacher Training University, Iran, NBagheri@srttu.edu

Submitter: Javad Alizadeh

2014.03.15

### Abstract

This document specifies a family of the dedicated authenticated encryption Artemia. It is an online nonce-based authenticated encryption scheme which supports the associated data. Artemia uses the permutation based mode JHAE that is provably secure in the ideal permutation model. Artemia permutations,  $Artemia: \{0,1\}^{2n} \to \{0,1\}^{2n}$ , have the two variants in which n=256 and n=128 and are secure against the differential and linear cryptanalysis.

# Contents

1	$\mathbf{Spe}$	cification	<b>2</b>				
	1.1	Parameters	2				
	1.2	Constants	2				
	1.3	Conversions	2				
	1.4	Specification of JHAE	3				
		1.4.1 Encryption and Authentication	3				
		1.4.2 Decryption and Verification	5				
	1.5	Secification of the Permutation Artemia	5				
		$1.5.1  Artemia - 512  \dots  \dots  \dots  \dots  \dots$	5				
		$1.5.2  Artemia - 256  \dots  \dots  \dots  \dots  \dots$	9				
	1.6	The Authenticated Encryption Artemia	13				
		1.6.1 Artemia-256	13				
		1.6.2 Artemia-128	13				
2	Sec	urity Goals	14				
3	Sec	urity Analysis	<b>15</b>				
	3.1	Security Analysis of JHAE	15				
	3.2	Security Analysis of the Permutation Artemia	15				
		3.2.1 Artemia – $512$	16				
		$3.2.2  Artemia-256  \dots  \dots  \dots  \dots  \dots$	17				
4	Feat	tures	18				
5	Des	ign Rationale	19				
	5.1	JHAE	19				
	5.2	The Permutation Artemia	19				
6	Inte	ellectual Property	20				
7	Con	nsent	21				
$\mathbf{A}$	The Number of Active SBoxes						
В	The	e Name	26				

# Specification

This chapter defines the family of the dedicated authenticated encryption, namely Artemia. It has the two variants with the different security levels and resource's requirements. Artemia-256 uses a 512-bit permutation and Artemia-128 uses a 256-bit permutation in the JHAE mode.

### 1.1 Parameters

Artemia has the three parameters of the key, nonce, and tag and uses an integer n to denote the length of the parameters. The parameters and their length for Artemia-256 and Artemia-128 are summarized in Table 1.1.

### 1.2 Constants

The permutations Artemia - 512 and Artemia - 256 use the six constants of  $C_0$  to  $C_5$ . These constants are represented in Table 1.2 and Table 1.2.

### 1.3 Conversions

In order To convert a string to another string of different lengths, one uses the little endian conversions.

Table 1.1: The parameters of Artemia

	lenght of	length of	length of	length of
	permutation (2n)	key(n)	nonce(n)	tag(n)
Artemia-256	512	256	256	256
Artemia-128	256	128	128	128

Table 1.2: The constants of Artemia - 512 in the hexadecimal

$C_0$	00000000 00000000 00000000 00000000 0000
	$00000000\ 00000000\ 00000000\ 00000000\ 000000$
$C_1$	00000000 00000000 00000000 00000000 0000
	00000000 00000000 00000000 4b5a6978 00000000 00000000 00000000 00000000
$C_2$	$00000000\ 00000000\ 00000000\ 00000000\ 000000$
	00000000 00000000 00000000 00000000 0000
$C_3$	$00000000\ 00000000\ 000000000\ c3d2e1f0\ 00000000\ 00000000\ 00000000\ 0000000$
	00000000 00000000 00000000 00000000 0000
$C_4$	00000000 00000000 00000000 00000000 0000
	00000000 00000000 00000000 00000000 0000
$C_5$	00000000 00000000 00000000 00000000 0000
	00000000 00000000 00000000 00000000 0000

Table 1.3: The constants of Artemia - 256 in the hexadecimal

$C_0$	00000000 00000000 00000000 00000000 0000
$C_1$	00000000 00000000 00000000 00000000 0000
$C_2$	00000000 00000000 00000000 8796a5b4 00000000 00000000 00000000 00000000
$C_3$	00000000 c3d2e1f0 00000000 00000000 00000000 00000000 0000
$C_4$	00000000 00000000 00000000 00000000 0000
$C_5$	00000000 00000000 69788796 00000000 00000000 00000000 00000000 0000

### 1.4 Specification of JHAE

JHAE was introduced in [1]. In this section, we describe JHAE mode, depicted in Fig 1.1. JHAE is a developed mode from the JH hash function mode and iterates a fixed permutation  $\pi: \{0,1\}^{2n} \to \{0,1\}^{2n}$ . It is a nonce-based, single-pass, and an online dedicated AE mode that supports the AD.

### 1.4.1 Encryption and Authentication

JHAE accepts an n-bit key K, an n-bit nonce N, a message M and an optional AD (A), then it produces the ciphertext C and authentication tag T. The pseudo code of the JHAE's encryption-authentication is depicted in Table 1.4. We assume that the input message after padding, is a multiple of the block size n. The padding approach is very simple, including the process of appending a single bit '1' followed by a sequence of '0' such that the padded message is a multiple of n. If there is the AD in the procedure, it is also padded to be the multiple of n and processed in a way which is similar to the process of the message block with an exception that ciphertext blocks  $(c_i)$ , are not produced for the AD blocks.

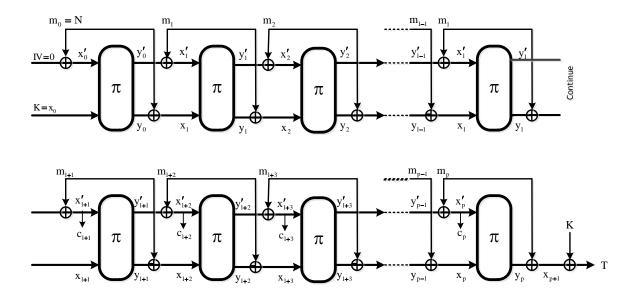


Figure 1.1: The JHAE mode of operation (the encryption and authentication), where  $pad(A) = m_1 || m_2 || \dots || m_l$  and  $pad(M) = m_{l+1} || m_{l+2} || \dots || m_p$ 

Table 1.4: The pseudo code of the encryption and authentication by JHAE

```
Algorithm1. JHAE - E^{\pi}(K, N, M, A)

Input: Key K of n bits, Nonce N of n bits, Associated data A where pad(A) = m_1 \| m_2 \| \dots \| m_l and Message M where pad(M) = m_{l+1} \| m_{l+2} \| \dots \| m_p

Output: Ciphertext C, Tag T

IV = 0; m_0 = N

x'_0 = IV \oplus m_0; x_0 = K

pad(A) \| pad(M) = m_1 \| m_2 \| \dots \| m_p

for i = 0 to p - 1 do:

y'_i \| y_i = \pi(x'_i \| x_i);

x'_{i+1} = y'_i \oplus m_{i+1};

x_{i+1} = y_i \oplus m_i

end for

y'_p \| y_p = \pi(x'_p \| x_p);

x_{p+1} = y_p \oplus m_p

C = x'_{l+1} \| x'_{l+2} \| \dots \| x'_p

T = x_{p+1} \oplus K

Return (C, T)
```

Table 1.5: The pseudo code of the decryption and verification by JHAE

```
Algorithm 2. JHAE - D^{\pi}(K, N, C, T, A)
Input: Key K of n bits, Nonce N of n bits, Associated Data A
where pad(A) = m_1 || m_2 || \dots || m_l, ciphertext C = c_1 || c_2 || \dots || c_p and Tag T
Output: Message M or \perp
IV = 0; m_0 = N
\begin{aligned} x_0' &= IV \oplus m_0; \ x_0 = K \\ x_{l+1}' \parallel x_{l+2}' \parallel \ldots \parallel x_{l+p}' = c_1 \parallel c_2 \parallel \ldots \parallel c_p \\ \text{for } i = 0 \text{ to } l-1 \text{ do:} \end{aligned}
       y_i' \parallel y_i = \pi(x_i' \parallel x_i);
      x'_{i+1} = y'_{i} \oplus m_{i+1};

x_{i+1} = y_{i} \oplus m_{i}
end for
for i = l to p - 1 do:
      y_i' \parallel y_i = \pi(x_i' \parallel x_i);
       m_{i+1} = y_i' \oplus x_{i+1}';
       x_{i+1} = y_i \oplus m_i
\quad \text{end for} \quad
y_p' \parallel y_p = \pi(x_p' \parallel x_p);
x_{p+1} = y_p \oplus m_p
M = m_{l+1} \parallel m_{l+2} \parallel \dots \parallel m_p
T' = x_{p+1} \oplus K
if T' = T
    Return M
else
    Return \perp
```

### 1.4.2 Decryption and Verification

JHAE decryption-verification procedure, depicted in Table 1.5, accepts an n-bit key K, an n-bit nonce N, a ciphertext C, a tag T, an optional AD (A), and it decrypts the ciphertext to get the message M and tag T'. If T' = T, it outputs M else it outputs  $\bot$ .

### 1.5 Secification of the Permutation Artemia

In this section, we describe the permutations of Artemia-512 and Artemia-256.

### 1.5.1 Artemia - 512

Artemia-512 is a 512-bit permutation  $(Artemia-512:\{0,1\}^{512}\rightarrow\{0,1\}^{512})$  which includes the six rounds of  $Artemia_{round}-512:\{0,1\}^{512}\rightarrow\{0,1\}^{512}$ . Now, we explain the round function  $Artemia_{round}-512$ .

### Specification of $Artemia_{round} - 512$

 $Artemia_{round} - 512$  is depicted in Fig 1.2. More precisely, at the beginning of the each round, the 512-bit input state is XORed by a round dependent constant value of the same length. The constant is introduced in Section 1.2. Next, the updated state is divided into four words of the 128-bit length. These 128-bit words are combined by a  $4 \times 4$  recursive layer (D1), and other four words of the 128-bit length are produced. Then, each 128-bit value is passed an SBox layer (S1), which is 16 parallel 8 × 8-bit similar SBoxes and each SBox is applied to a byte of the internal state. Next, each 128-bit word is divided into four words of the 32-bit length and these 32-bit words are combined by a  $4 \times 4$  recursive layer (D2), then other four words of the 32-bit length are produced. In this stage, there are four parallel recursive layers which one processes four words of the 32-bit length. Then, each 32-bit value is passed an SBox layer (S2), which is four parallel  $8 \times 8$ -bit similar SBoxes and each SBox is applied to a byte of the internal state. Given the 16 words of the 32-bit length, each 32-bit word is divided into four bytes, the bytes are combined by a  $4 \times 4$  recursive layer (D3), and other four bytes are produced. In this stage, there are 16 parallel recursive layers which one process four bytes of the internal state. Finally, each byte passes an SBox (S3). In the following, we explain the transformations D1, S1, D2, S2, D3 and S3. S1, S2 and S3 form the confusion layers of  $Artemia_{round}$  – 512, and D1, D2, and D3 form its diffusion layers.

The pseudo code of  $Artemia_{round} - 512$  is represented in Table 1.6.

#### Transformations S1, S2 and S3

All the SBoxes used in the round function are the same and they are identical to the SBox of AES. The lookup table of the SBox is represented in Table 1.7. Fore example if X=b2 (a byte in the hexadecimal notation) is given as the input to the SBox, the output of the SBox would be y=37 (in the hexadecimal notation).

#### **Transformation** D1

D1 is a recursive diffusion layer given four words of the 128-bit length of  $X_0, X_1, X_2$  and  $X_3$ , and it produces four words of the 128-bit length,  $Y_0, Y_1, Y_2$  and  $Y_3$ . The structure of the diffusion layer was firstly introduced in [2], and works as follows:

$$\begin{cases}
 Y_0 &= X_0 \oplus X_2 \oplus X_3 \oplus L(X_1 \oplus X_3) \\
 Y_1 &= X_1 \oplus X_3 \oplus Y_0 \oplus L(X_2 \oplus Y_0) \\
 Y_2 &= X_2 \oplus Y_0 \oplus Y_1 \oplus L(X_3 \oplus Y_1) \\
 Y_3 &= X_3 \oplus Y_1 \oplus Y_2 \oplus L(Y_0 \oplus Y_2)
 \end{cases}$$
(1.1)

where L is a linear function. If L(X),  $X \oplus L(X)$ ,  $X \oplus L^3(X)$ , and  $X \oplus L^7(X)$  are invertible, the diffusion layer will be perfect [2] and provides the branch number 5. In addition, if L is an efficient linear function, the diffusion layer would be

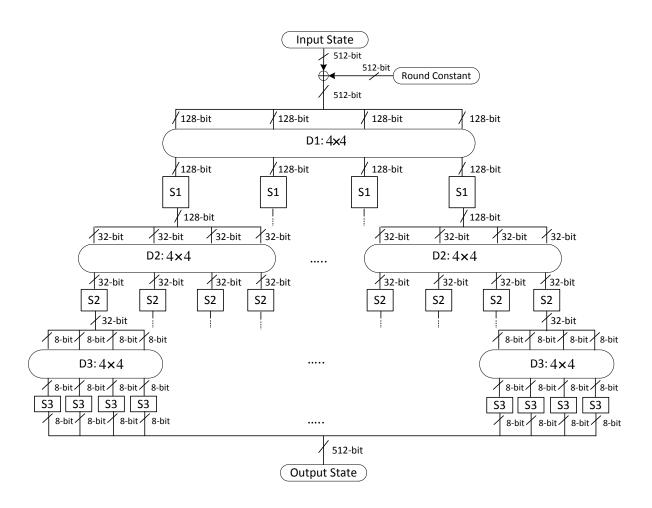


Figure 1.2:  $Artemia_{round} - 512$ 

Table 1.6: The pseudo Code of  $Artemia_{round} - 512$ 

```
Artemia_{round} - 512(X)
Input:X // a stream of 512-bit length
Output: Y // a stream of 512-bit length
C //a constant of 512-bit length from the binary representation of
for i = 0 to 3 do:
        \begin{array}{l} W_{i}^{3} = S1(W_{i}^{2}); \\ W_{i}^{3} = W_{i,3}^{3} \parallel W_{i,2}^{3} \parallel W_{i,1}^{3} \parallel W_{i,0}^{3}; \; //W_{i,j}^{3} \in \{0,1\}^{32}; \; 0 \leq j \leq 3. \\ W_{i}^{4} = W_{i,3}^{4} \parallel W_{i,2}^{4} \parallel W_{i,1}^{4} \parallel W_{i,0}^{4} = D2(W_{i,3}^{3} \parallel W_{i,2}^{3} \parallel W_{i,1}^{3} \parallel W_{i,0}^{3}); \end{array}
for i = 0 to 3 do:
     for j = 0 to 3 do:
    \begin{array}{l} W^{5}_{i,j} = S2(W^{4}_{i,j}); \\ W^{5}_{i,j} = W^{5}_{i,j,3} \parallel W^{5}_{i,j,2} \parallel W^{5}_{i,j,1} \parallel W^{5}_{i,j,0}; \; //W^{5}_{i,j,k} \in \{0,1\}^{8}; \; 0 \leq k \leq 3. \\ W^{6}_{i,j} = W^{6}_{i,j,3} \parallel W^{6}_{i,j,2} \parallel W^{6}_{i,j,1} \parallel W^{6}_{i,j,0} = D3(W^{5}_{i,j,3} \parallel W^{5}_{i,j,2} \parallel W^{5}_{i,j,1} \parallel W^{5}_{i,j,0}); \\ \mathrm{end} \; \mathrm{for} \end{array}
end for
for i = 0 to 3 do:
     for j = 0 to 3 do:
        for k = 0 to 3 do:
        W_{i,j,k}^7 = S3(W_{i,j,k}^6); end for
     end for
end for
Y = W^7_{3,3,3} \parallel W^7_{3,3,2} \parallel \ldots \parallel W^7_{0,0,0}; Return Y.
```

Table 1.7: The lookup table of the AES SBox.

	0	1	2	3	4	5	6	7	8	9	a	b	С	d	е	f
0	63	7c	77	7b	f2	6b	6f	c5	30	01	67	2b	fe	d7	ab	76
1	ca	82	c9	7d	fa	59	47	f0	ad	d4	a2	af	9c	a4	72	c0
2	b7	fd	93	26	36	3f	f7	cc	34	a5	e5	f1	71	d8	31	15
3	04	c7	23	c3	18	96	05	9a	07	12	80	e2	eb	27	b2	75
4	09	83	2c	1a	1b	6e	5a	a0	52	3b	d6	b3	29	е3	2f	84
5	53	d1	00	ed	20	fc	b1	5b	6a	cb	be	39	4a	4c	58	cf
6	d0	ef	aa	fb	43	4d	33	85	45	f9	02	7f	50	3c	9f	a8
7	51	a3	40	8f	92	9d	38	f5	bc	b6	da	21	10	ff	f3	d2
8	cd	0c	13	ec	5f	97	44	17	c4	a7	7e	3d	64	5d	19	73
9	60	81	4f	dc	22	2a	90	88	46	ee	b8	14	de	5e	0b	db
a	e0	32	3a	0a	49	06	24	5c	c2	d3	ac	62	91	95	e4	79
b	e7	c8	37	6d	8d	d5	4e	a9	6c	56	f4	ea	65	7a	ae	08
С	ba	78	25	2e	1c	a6	b4	с6	e8	dd	74	1f	4b	bd	8b	8a
d	70	3e	b5	66	48	03	f6	0e	61	35	57	b9	86	c1	1d	9e
е	e1	f8	98	11	69	d9	8e	94	9b	1e	87	e9	ce	55	28	df
f	8c	a1	89	0d	bf	e6	42	68	41	99	2d	0f	b0	54	bb	16

efficient. In D1, we use  $L(X) = (X \ll 1) \oplus (X \gg 3)$  that satisfies the given conditions, i.e., L(X),  $X \oplus L(X)$ ,  $X \oplus L^3(X)$ , and  $X \oplus L^7(X)$  are invertible. Hence, the diffusion layer D1 is perfect and efficient and its branch number is 5.

#### Transformation D2

Similar to D1, D2 is also a recursive diffusion layer given four words of the 32-bit length produces other four words of 32-bit length. Its structure is identical to D1 with an exception that it works with the 32-bit words. In the case of D2, we have  $L(X) = (X \ll 1) \oplus (X \gg 3)$ . Since L(X),  $X \oplus L(X)$ ,  $X \oplus L^3(X)$ , and  $X \oplus L^7(X)$  are invertible, D2 is a perfect diffusion layer and its branch number is 5.

#### Transformation D3

Similar to D1 and D2, D3 is also a recursive diffusion layer given four bytes produces other four bytes. Its structure is identical to D1 and D2 with the two exceptions that it works with bytes and uses  $L(X) = (X \oplus X \ll 1) \ll 1$ . Since L(X),  $X \oplus L(X)$ ,  $X \oplus L(X)$ , and  $X \oplus L^{7}(X)$  are invertible, D3 is a perfect diffusion layer and its branch number is 5.

### 1.5.2 Artemia - 256

Artemia-256 is a 256-bit permutation  $(Artemia-256:\{0,1\}^{256}\rightarrow\{0,1\}^{256})$  which includes the six rounds of  $Artemia_{round}-256:\{0,1\}^{256}\rightarrow\{0,1\}^{256}$ . In the rest of this section we describe the round function  $Artemia_{round}-256$ .

### Specification of $Artemia_{round} - 256$

 $Artemia_{round} - 256$  is depicted in Fig 1.3. More precisely, at the beginning of the each round, the 256-bit input state is XORed by a round dependent constant value of the same length. The constant is introduced in Section 1.2. Next, the updated state is divided into four words of the 64-bit length . These 64-bit words are combined by a  $4 \times 4$  recursive layer (D1), and other four words of the 64-bit length are produced. Then, each 64-bit value is passed an SBox layer (S1), which is 8 parallel 8  $\times$  8-bit similar SBoxes and each SBox is applied to a byte of the internal state. Next, each 64-bit word is divided into four words of the 16-bit length and these 16-bit words are combined by a  $4 \times 4$  recursive layer (D2), then other four words of 16-bit length are produced. In this stage, there are four parallel recursive layers which one process four words of the 16bit length. Then, each 16-bit value is passed an SBox layer (S2), which is two parallel 8×8-bit similar SBoxes and each SBox is applied to a byte of the internal state. Given 16 words of the 16-bit length, each 16-bit word is divided into two bytes, the bytes are combined by a  $2 \times 2$  recursive layer (D3), and other two bytes are produced. In this stage, there are 16 parallel recursive layers which one processes two bytes of the internal state. Finally, each byte passes an SBox (S3). In the following we explain the transformations D1, S1, D2, S2, D3 and S3. S1, S2 and S3 form the confusion layers of  $Artemia_{round} - 256$ , and D1, D2 and D3 form its diffusion layers.

The pseudo code of  $Artemia_{round} - 256$  is represented in Table 1.8.

#### Transformations S1, S2 and S3

Similar to Artemia-512, any SBox used in the round function of Artemia-256 is identical to the SBox of AES. The lookup table of the SBox is represented in Table 1.7.

#### Transformation D1

D1 is a recursive diffusion layer given four words of the 64-bit length of  $X_0, X_1, X_2$  and  $X_3$ , and it produces other four words of the 64-bit length,  $Y_0, Y_1, Y_2$  and  $Y_3$  as shown in Equation 1.1. As we discussed about the recursive layers of Artemia - 512, if  $L(X), X \oplus L(X), X \oplus L^3(X)$  and  $X \oplus L^7(X)$  are invertible, the diffusion layer would be perfect [2] and provides the branch number 5. In  $D1, L(X) = (X \ll 1) \oplus (X \gg 15)$  satisfying the given conditions is used. Hence, the diffusion layer D1 is perfect and its branch number is 5.

#### Transformation D2

Similar to D1, D2 is also a recursive diffusion layer given four words of the 16-bit length produces other four words of the 16-bit length. Its structure is identical to D1 with two exceptions that it works with 16-bit words and uses a different L. In the case of D2, we have  $L(X) = (X \ll 1) \oplus (X \gg 1)$ . Since

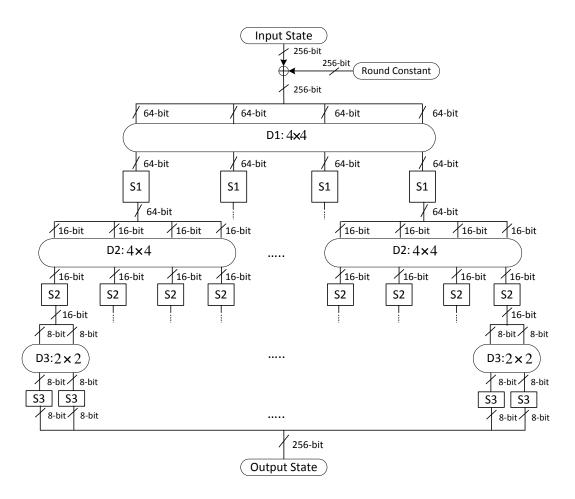


Figure 1.3:  $Artemia_{round} - 256$ 

Table 1.8: The pseudo Code of  $Artemia_{round}-256\,$ 

```
Artemia_{round} - 256(X)
Input:X // a stream of 256-bit length
Output: Y // a stream of 256-bit length
C //a constant of 256-bit length from the binary representation
of 243F6A888...;
X \oplus C = W_3^1 \parallel W_2^1 \parallel W_1^1 \parallel W_0^1; //W_i^1 \in \{0, 1\}^{64}; \ 0 \le i \le 3.
W_3^2 \parallel W_2^2 \parallel W_1^2 \parallel W_0^2 = D1(W_3^1 \parallel W_2^1 \parallel W_1^1 \parallel W_0^1);
for i = 0 to 3 do:
       \begin{array}{l} W_{i}^{3} = S1(W_{i}^{2}); \\ W_{i}^{3} = W_{i,3}^{3} \parallel W_{i,2}^{3} \parallel W_{i,1}^{3} \parallel W_{i,0}^{3}; \; //W_{i,j}^{3} \in \{0,1\}^{16}; \; 0 \leq j \leq 3. \\ W_{i}^{4} = W_{i,3}^{4} \parallel W_{i,2}^{4} \parallel W_{i,1}^{4} \parallel W_{i,0}^{4} = D2(W_{i,3}^{3} \parallel W_{i,2}^{3} \parallel W_{i,1}^{3} \parallel W_{i,0}^{3}); \end{array}
end for
for i = 0 to 3 do:
     for j = 0 to 3 do:
    \begin{array}{l} W_{i,j}^5 = S2(W_{i,j}^4); \\ W_{i,j}^5 = W_{i,j,1}^5 \parallel W_{i,j,0}^5; \ //W_{i,j,k}^5 \in \{0,1\}^8; \ 0 \leq k \leq 1. \\ W_{i,j}^6 = W_{i,j,1}^6 \parallel W_{i,j,0}^6 = D3(W_{i,j,1}^5 \parallel W_{i,j,0}^5); \\ \text{end for} \end{array}
end for
for i = 0 to 3 do:
     for j = 0 to 3 do:
        for k = 0 to 1 do:
        W_{i,j,k}^7 = S3(W_{i,j,k}^6);
        end for
     end for
end for
Y = W_{3,3,1}^7 \parallel W_{3,3,0}^7 \parallel \dots \parallel W_{0,0,0}^7;
Return Y.
```

L(X),  $X \oplus L(X)$ ,  $X \oplus L^3(X)$ , and  $X \oplus L^7(X)$  are invertible, D2 is a perfect diffusion layer and its branch number is 5.

#### Transformation D3

Similar to D1 and D2, D3 is also a recursive diffusion layer. However, it is a  $2 \times 2$  recursive diffusion layer. It also is introduced in [2] and works as follows:

$$\begin{cases}
 Y_0 &= X_0 \oplus L(X_1) \\
 Y_1 &= X_1 \oplus L(Y_0)
 \end{cases}
 \tag{1.2}$$

where L is a linear function. It is shown that if L(X) and  $X \oplus L(X)$  are invertible, the diffusion layer is perfect [2]. We use  $L(X) = (X \ll 1) \oplus (X \gg 3)$  (satisfying the conditions) in D3. Hence, D3 is a perfect diffusion layer and has the branch number 3.

### 1.6 The Authenticated Encryption Artemia

We define Artemia-256 and Artemia-128 as the two variants of the family of the dedicated authenticated encryption which is named Artemia, as follows.

#### 1.6.1 Artemia-256

Artemia-256 uses the permutation Artemia-512 in the JHAE mode. Its key, nonce, AD blocks and message blocks have the length of 256-bit, and it produces the ciphertext blocks and a tag of the 256-bit length.

### 1.6.2 Artemia-128

Artemia-128 uses the permutation Artemia-256 in the JHAE mode. Its key, nonce, AD blocks and message blocks have the length of 128-bit, and it produces the ciphertext blocks and a tag of the 128-bit length.

## **Security Goals**

In this section, we clarify the security goals of Artemia. The padding process of Artemia does not use the secret message number. Hence, the bit length of this field is zero. It uses a nonce value as the public message, which is upper bounded by 256 bits for Artemia-512 and 128 bits for Artemia-256. The only restriction on the nonce value is that reuse of the nonce value under a same key is not allowed. It is unnecessary that the nonce values have equal length (shorter values of the nonce value will be extended to maximum length by appending 0-bit to the left). Hence, the scheme does not provide any integrity or confidentiality if the legitimate user uses a same set (nonce, key) to encrypt two different sets of (plaintext, associated data). In addition, during the decryption, the scheme returns m if the received tag is correct and  $\bot$  otherwise. Based on these assumptions, the security goals of Artemia are depicted in Table 2.1

Table 2.1: The security goals of Artemia

Goal	Artemia-256	Artemia-128							
	bits of security	bits of security							
Confidentiality of the secret key	128	64							
Confidentiality of the plaintext	128	64							
Integrity of the plaintext	128	64							
Integrity of the associated data	128	64							
Integrity of the nonce	128	64							

### Security Analysis

This chapter describes the security of Artemia in the two subsections: security analysis of JHAE and security analysis of the permutation *Artemia*.

### 3.1 Security Analysis of JHAE

In [1] it is shown that JHAE achieves the privacy (indistinguishability under chosen plaintext attack or IND-CPA) and integrity (integrity of ciphertext or INT-CTXT) up to  $O(2^{n/2})$  queries, where the length of the used permutation is 2n. One can summarize the security of JHAE in the two theorems as follows:

**Theorem 1.** JHAE based on an ideal permutation  $\pi:\{0,1\}^{2n} \to \{0,1\}^{2n}$  is  $(t_A,\sigma,\epsilon)$ -indistinguishable from an ideal AE based on a random function RO and an ideal permutation  $\pi'$  with the same domain and range, for any  $t_A$ , then  $\epsilon \leq \frac{\sigma(\sigma-1)}{2^{2n-1}} + \frac{\sigma^2}{2^{2n}} + \frac{\sigma^2}{2^n}$ , where  $\sigma$  is the total number of blocks in queries to JHAE-E,  $\pi$ , and  $\pi^{-1}$ , by A.

Proof. [1]. 
$$\Box$$

**Theorem 2.** For any adversary A that makes  $\sigma$  block queries to JHAE-E,  $\pi$ , or  $\pi^{-1}$  in total, JHAE based on an ideal permutation  $\pi: \{0,1\}^{2n} \to \{0,1\}^{2n}$  is  $(t_A, \sigma, \epsilon)$ -unforgeable, then  $\epsilon \leq \frac{3\sigma^2}{2^n} + \frac{3q}{2^n}$ .

Proof. 
$$[1]$$

### 3.2 Security Analysis of the Permutation Artemia

In this section, we investigate the security of Artemia against the differential and linear cryptanalysis. We show that any 2-round differential or linear characteristic has a minimum of 45 and 35 active SBoxes in Artemia-512 and Artemia-256 respectively. The numbers are a trivial lower bound for the

Table 3.1: The minimum number of active SB oxes and the differential and linear  $\,$ 

characteristic for *Artemia* 

11 <u>c</u>	laracteristic for Artentia									
	Artemia	# Rounds	# Minimum	Maximum probability	Maximum bias					
			active	of a differential	of a linear					
			SBoxes	characteristic	characteristic					
	Artemia-512	2	45	$2^{-270}$	$2^{-180}$					
ſ	Artemia-512	4	90	$2^{-540}$	$2^{-360}$					
Γ	Artemia-256	2	35	$2^{-210}$	$2^{-140}$					
	Artemia-256	4	70	$2^{-420}$	$2^{-280}$					

minimum number of active SBoxes. The lower bound can be improved with respect to the diffusion layers of Artemia and the linear function that are used in the layers. On the other hand, the differential and linear characteristic of the SBox used in Artemia are  $2^{-6}$  and  $2^{-4}$  respectively. Hence, the probability of any 2-round differential characteristic for Artemia-512 and Artemia-256 are upper bounded by  $2^{-270}$  and  $2^{-210}$  respectively. Similarly, for any 2-round linear characteristic for Artemia-512 and Artemia-256, the biases are upper bounded by  $2^{-180}$  and  $2^{-140}$  respectively. By following a similar approach, any 4-round differential characteristic for Artemia-512 and Artemia-256 has a probability upper bounded by  $2^{-540}$  and  $2^{-420}$  respectively. And, any 4-round linear characteristic for Artemia-512 and Artemia-256 has a bias upper bounded by  $2^{-360}$  and  $2^{-280}$  respectively. These results are summarized in Table 3.2.

In the rest of this section, we show the correctness of our claims on the number of active SBoxes for Artemia - 512 and Artemia - 256.

### **3.2.1** Artemia - 512

### The Minimum Number of Active SBoxes in Two Rounds

In Fig 1.2, assume that a D3 recursive layer has been active. An active D3 guarantees at least five active SBoxes in S2 and S3. On the other hand, any active SBox in S2 comes from an active D2 which also guarantees five active SBoxes in S1 and S2. Hence, each active 128-bit word at the input of D1 in the i-th round guarantees at least nine active SBoxes in the i-th round and each active 128-bit word at the output of D1 in i-th round guarantees at least nine active SBoxes in the (i-1)-th round. Since the branch number of D1 is five, there are at least five active words in the input/output of any active D1. Hence, the minimum number of active SBoxes for two rounds of Artemia-512 is 45 (see also Fig. A.1 where the bold line is related to the lower bound). We summarize the minimum number of active SBoxes for two rounds of Artemia-512 in Table 3.2.

Table 3.2: The minimum number of active SBoxes for two rounds of Artemia-512.

014.				
# active # Minimum words in active SBoxes		# active	# Minimum	# Minimum
		words in the	active SBoxes	active SBoxes
the start	in the end	start of the	in the end	in two rounds
of the round	of the round	next round	of the next round	of $Artemia - 512$
1	36	4	9	45
2	27	3	18	45
3	18	2	27	45
4	9	1	36	45

Table 3.3: The minimum number of active SBoxes for two rounds of Artemia-256

words in active SBoxes words in the the start in the end start of the in the end in two rounds in the start of the start o	400.				
the start of the round of the next round of the next round of the next round of $Artemia - 2$ 1 28 4 7 35  2 21 3 14 35	# active	# Minimum	# active	# Minimum	# Minimum
of the round         of the round         next round         of the next round         of Artemia - 2           1         28         4         7         35           2         21         3         14         35	words in	active SBoxes	words in the	active SBoxes	active SBoxes
1 28 4 7 35 2 21 3 14 35	the start	in the end	start of the	in the end	in two rounds
2 21 3 14 35	of the round	of the round	next round	of the next round	of $Artemia - 256$
	1	28	4	7	35
3 14 2 21 35	2	21	3	14	35
	3	14	2	21	35
4 7 1 28 35	4	7	1	28	35

### $3.2.2 \quad Artemia - 256$

#### The Minimum Number of Active SBoxes in Two Rounds

In Fig 1.3, assume that a D3 recursive layer has been active. An active D3 guarantees at least three active SBoxes in S2 and S3. On the other hand, any active SBox in S2 comes from an active D2 which also guarantees five active SBoxes in S1 and S2. Hence, each active 64-bit word at the input of D1 in the i-th round guarantees at least nine active SBoxes in the i-th round and each active 64-bit word at the output of D1 in i-th round guarantees at least seven active SBoxes in the (i-1)-th round. Since the branch number of D1 is five, there are at least five active words in the input/output of any active D1. Hence, the minimum number of active SBoxes for two rounds of Artemia - 256 is 35 (see also Fig. A.2 where the bold line is related to the lower bound).

We summarize the minimum number of active SBoxes for two rounds of Artemia-256 in Table 3.3.

### **Features**

Artemia has provable security up to  $O(2^{n/2})$  queries in the ideal permutation model where 2n is the length of the permutation. It is online, single-pass and supports the optional associated data. The Artemia security relies on the usage of nonces. However, it does not allow the reuse of a nonce under the same key. Artemia does not require the inverse of the permutation in the decryption function, this provides the resource efficiency.

The permutation *Artemia* has an efficient and a simple structure and is resistant to the differential and linear cryptanalysis. In order to design the permutation, we use the MDS recursive layers [2] that can be easily implemented in both the software and hardware.

### Design Rationale

Artemia has two main components: the JHAE mode and the permutation *Artemia*. In order to design each component, we use the publicly known elements. In the following, we give the rationale of the designing each component.

### **5.1** JHAE

JH [3] is a finalist of the SHA-3 competition and JHAE is a dedicated authenticated encryption mode based on the JH mode. JHAE is a sponge-like mode that uses a permutation and does not need any key schedule. On the other hand, in [1], it has been shown that JHAE is provably secure up to  $O(2^{n/2})$ . The important researches on JH hash mode have done in the duration of SHA-3 competition and show that there is not any significant vulnerability in the JH hash mode.

### **5.2** The Permutation Artemia

The permutation Artemia has the two main layers: the confusion and diffusion layer. In the confusion layer, the AES SBox having the appropriate characteristics is used. The diffusion layers are developed from the recently introduced recursive diffusion layers [2], that are simple and efficient. In [2], it is shown that these diffusion layers are perfect and provide the maximum branch number.

One can summarize the design rational of Artemia as follows:

- Security;
- Simplicity;
- Using the known transformations as its components;
- Avoiding a Key Schedule.

# **Intellectual Property**

Artemia is not covered by any patent and it is freely-available.

### Consent

The submitter hereby consents to all decisions of the CAESAR selection committee regarding the selection or non-selection of this submission as a second-round candidate, a third-round candidate, a finalist, a member of the final portfolio, or any other designation provided by the committee. The submitter understands that the committee will not comment on the algorithms, except that for each selected algorithm the committee will simply cite the previously published analyses that led to the selection of the algorithm. The submitter understands that the selection of some algorithms is not a negative comment regarding other algorithms, and that an excellent algorithm might fail to be selected simply because not enough analysis was available at the time of the committee decision. The submitter acknowledges that the committee decisions reflect the collective expert judgments of the committee members and are not subject to appeal. The submitter understands that if he disagrees with published analyses then he is expected to promptly and publicly respond to those analyses, not to wait for subsequent committee decisions. The submitter understands that this statement is required as a condition of consideration of this submission by the CAESAR selection committee.

# Bibliography

- [1] J. Alizadeh, M. R. Aref, and N. Bagheri. JHAE: An Authenticated Encryption Mode Based on JH. Cryptology ePrint Archive, Report 2014/193, 2014. http://eprint.iacr.org/.
- [2] M. Sajadieh, M. Dakhilalian, H. Mala, and P. Sepehrdad. Recursive diffusion layers for block ciphers and hash functions. In *FSE*, volume 7549 of *Lecture Notes in Computer Science*, pages 385–401. Springer, 2012.
- [3] H. Wu. The Hash Function JH. Submission to NIST (round 3), 2011.

# Appendix A

# The Number of Active SBoxes

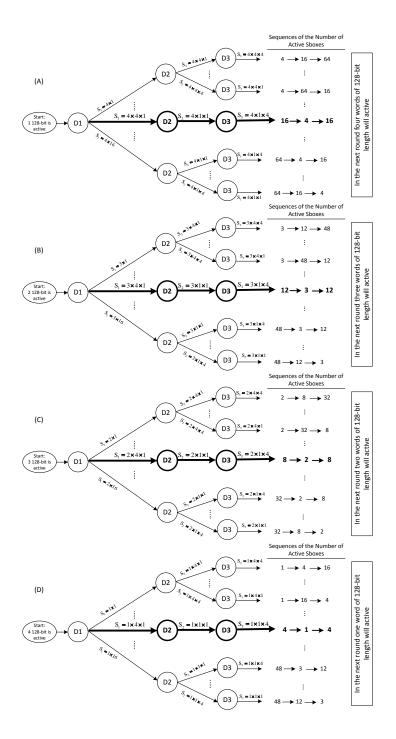


Figure A.1: The minimum number of SBoxes in  $Artemia-512.\ S_1,\ S_2,$  and  $S_3$  are the minimum number of SBoxes in S1, S2, and S3 respectively.

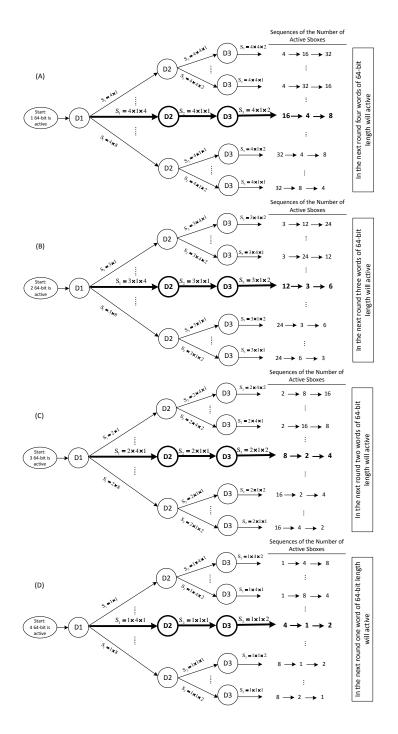


Figure A.2: The minimum number of active SBoxes in Artemia-256.  $S_1, S_2$ , and  $S_3$  are the minimum number of SBoxes in S1, S2, and S3 respectively.

# Appendix B

# The Name

We named it *Artemia* because of:

 $Critical\ condition\ of\ Artemia\ Urmiana\ and\ possibility\ of\ extinction^1.$ 

 $<sup>^1\</sup>mathrm{See}$  http://saveurmia.com/main/2013/01/11/critical-condition-of-artemia-urmiana-and-possibility-of-extinction/